## NOMEN cleat IV 300

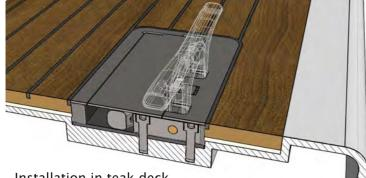
The Platform Line



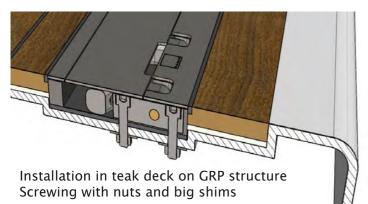


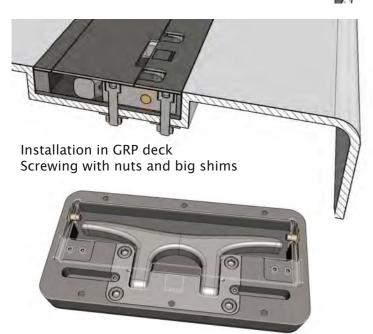
## Scale 1:2

## **Mounting options**



Installation in teak deck on welded metal structure or GRP (reinforced by metal inlay). Screwing in threaded blind hole.





Complete unit as delivered top plate and pivoted cover shown as white lines (subject to change without notice)

